9000/8000



IMPORTANT

Always use a clean cloth and approved sanitizersolution when cleaning your dispenser.



Kay-5 Sanitizer #522231

Need help or want to order small parts Call myCokeTech -**Phone Fix & Video** Chat at

1-800-318-COKE (2653)





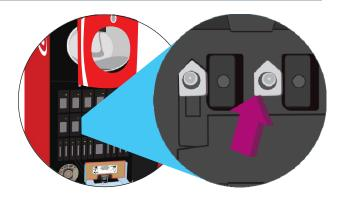


Cleaning Best Practices

EVERY TIME AN INGREDIENT IS REPLACED

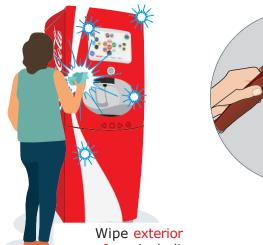


When replacing ingredient cartridges, wipe cartridge slots or use cartridge slot cleaning tool.



Clean cartridge probes until the cloth comes away clean. Repeat. Then allow to air dry for 2 minutes.

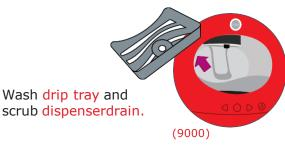
EVERY DAY



surfaces including backspash and cup rest.

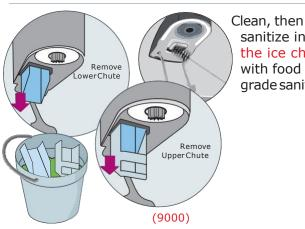


Remove nozzle and clean. Soak nozzle in sanitizer solution for no more than 5 minutes. Scrub injector ring with sanitizer and brush, then repeat. Allow to air dry for 2 minutes.



(8000)

EVERY WEEK



Remove upper and lower ice chute inserts. Clean, then soak in sanitizer for two minutes. Air dry then reinstall ice chute inserts.

EVERY MONTH

sanitize inside

the ice chute

with food grade sanitizer. Power off dispenser. Remove ice bin lid and thoroughly clean then sanitize the ice bin.



(9000)